PGI HRW Harvest Report July 2, 2021

By Mark Hodges, Executive Director, Plains Grains, Inc.

<u>State</u>	Percent Complete :
	010
Texas	81%
Oklahoma	87%
Kansas	55%
Colorado	2%
Nebraska	1%
South Dakota	0%
Montana	0%
Washington	0%
Oregon	1%
Idaho	0%
Wyoming	0%

7/1/2021: Most of the HRW harvest progress in the central and southern Great Plains this week was made in the first few days of the week as numerous and widespread rainstorms prevailed from midweek through the end of the week. This contributed to muddy field conditions and high humidity which created afternoon rain events across the region. Additionally, harvest did begin in the states of Colorado, Nebraska and Oregon this week, although all 3 states are reporting 2 percent or less of the crop harvested.

On a more positive note, there are now 146 samples in the lab reflecting the rapid progress harvest made when favorable conditions existed. Those samples are in various stages of testing with kernel data being the most current. Overall, average yields are still being reported to range generally between 40 bu/ac (2.69 tons/ha) to 60 bu/ac (4.0 tons/ha) with most test weights above 60 lbs./bu (78.9 kg/hl) although some areas are seeing reduced test weights because of the continuous rains.

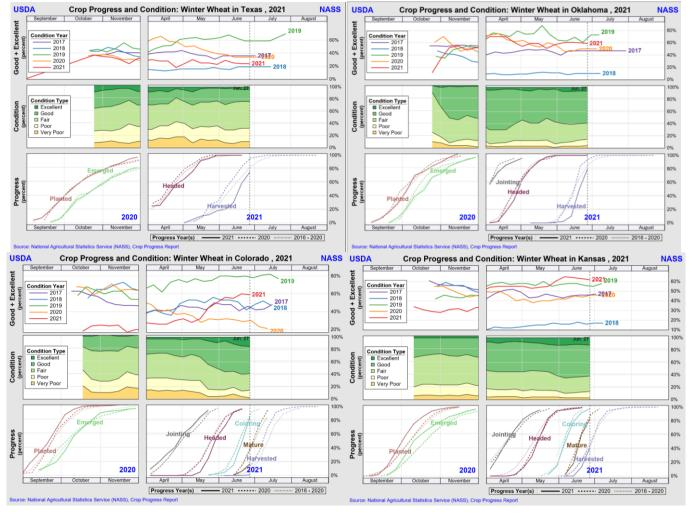
The Texas HRW wheat crop is now 81% harvested, with remaining acres to be harvested in Texas being predominately in the northwestern part of the state extending to the Oklahoma state line. Oklahoma, (is now 87% harvested) with remaining areas to be cut being in far northwest Oklahoma and the Panhandle. Kansas, (now 55% complete with harvest) with most remaining acres to be cut located in northern half of Kansas. Rain and its effect on quality continues to be a concern for the remain acres to be harvested in all 3 states.

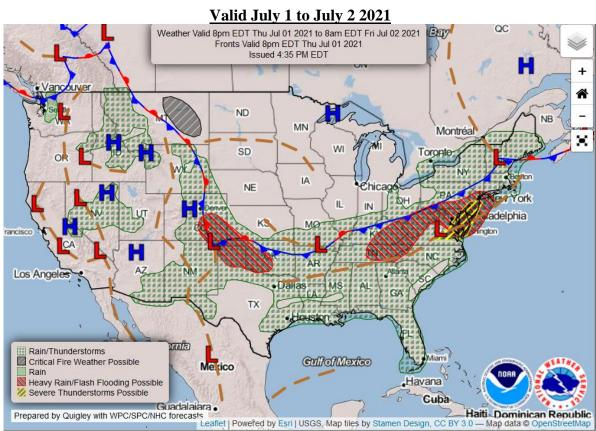
There are now 146 samples in the lab originating from Texas/Oklahoma/Kansas. Subsamples are in route to a FGIS lab for grading.

*Test weight and protein are determined by NIR.

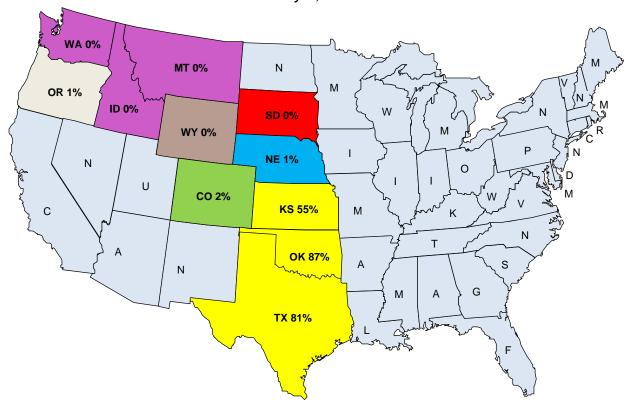
J	uly	2, 202	21										
Ts	st	Exp	MST	*Pro %	DKG	TKW	FN	Grade	Test Weight	FM	DMG	S&B	DEF
14	46	500	10.5	11.2		32.6	286	1HRW	63.2 83.1				
June 25, 2021													
Ts	st	Exp	MST	Pro %	DKG	TKW	FN	Grade	Test Weight	FM	DMG	S&B	DEF
29	9	500	10.8			33.7		1HRW	62.2 81.8				
2020 Final													
Ts	st	Exp	MST	Pro %	DKG	TKW	FN	Grade	Test Weight	FM	DMG	S&B	DEF
43	31	500	10.9	11.9	0.5	31.6	367	1HRW	61.7 81.1	0.2	0.2	1.1	1.5

The information contained herein is provided as a public service with the understanding Plains Grains, Inc. (PGI) makes no claims, promises, or guarantees about the absolute accuracy, completeness, or adequacy of the contents and expressly disclaims liability for errors and omissions in the contents. PGI may make changes to information at any time and add to, remove, update, or correct the information provided. While PGI attempts to maintain the highest accuracy of content, it makes no representations or warranties as to the completeness or accuracy of the information and data. Individuals accessing this website will make their own determination of how suitable the information and data is for their usage and intent. In no event will PGI be responsible for damages resulting from the use or reliance upon this information and data. PGI does not warrant that the use of this information is free of any claims of copyright infringement.





Percent HRW Harvested by State July 2, 2021



Previous 7 Days Precipitation (Ending July 1, 2021)

